

OUTSIDE DEWPOINT TRANSMITTER WITH SUN AND WINDSHIELD 112.5 mm 99.7 mm 3.925" 132 mm 3.519" 38mm 38mm 38mm 15"

DWOB SERIES

PRODUCT DESCRIPTION

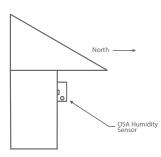
The dewpoint transmitter is designed for use in environmental monitoring and control systems where high performance and stability are demanded. The state-of-the-art design combines digital linearization and temperature compensation with a highly accurate and reliable humidity sensor and curve-matched NTC thermistor temperature sensor for reliability and accuracy in the most critical applications.

The dewpoint series has five measurement variables which include dewpoint, dry-bulb temperature, wet bulb temperature, relative humidity and enthalpy which are available by either an analog, BACnet® or Modbus signal to provide the most efficient monitoring and control solution. A Polycarbonate hinged and gasketed enclosure is provided for ease of installation.

TYPICAL INSTALLATION

For complete installation and wiring details, please refer to the product installation instructions.

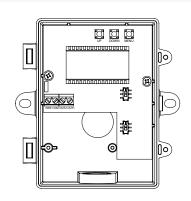
Select a suitable mounting spot on an exterior wall where the sensor is best protected from direct exposure to sunlight, wind, etc. preferably on a north facing wall. Do not mount the sensor near opening windows, supply/exhaust air louvres or other known air disturbances. Avoid areas where the sensor is exposed to vibrations or rapid temperature changes.



SPECIFICATIONS			
MEASUREMENT RANGE	Relative Humidity: 0 to 100 %RH Dry Bulb Temperature: -30 to 50°C (-22 to 122°F)		
CALCULATED VALUES	Dewpoint Temperature: -30 to 50°C (-22 to 122°F) Wet Bulb Temperature: -30 to 50°C (-22 to 122°F) Enthalpy: 0 to 340 kJ/kg (0 to 146 BTU/lb)		
ACCURACY	Relative Humidity (RH): ±2 %RH, 10 to 90 %RH @ 25°C Dry Bulb Temperature (T): ±0.2°C (±0.4°F) @ 0 to 50°C (32 to 122°F) Dewpoint Temperature (Td): ±1.0°C (±1.8°F) @ 40 %RH / 25°C Wet Bulb Temperature (Tw): ±1.0°C (±1.8°F) @ 50 %RH / 25°C Enthalpy: ±2 kJ/kg (±1 BTU/lb) @ 50 %RH / 25°C		
LCD DISPLAY VALUES	Relative Humidity: 0 to 100% RH (1% Resolution) Temperature: -30.0 to 50.0°C (0.5°C resolution) or -22 to 122°F (1°F resolution) Dewpoint: -30.0 to 50.0°C Td (0.5°C resolution) or -22 to 122°FTd (1°F resolution) Wet Bulb: -20.0 to 50.0°C Tw (0.5°C resolution) or -4 to 122°F Tw (1°F resolution) Enthalpy: 0 to 340 kJ/kg (1 kJ/kg resolution or 0 to 146 BTU/lb (1BTU/lb resolution)		
OUTPUT	Analog Signals (2X): 4-20 mA or 0-5/0-10 Vdc (field selectable) Impedance @ 24 Vdc: Current: 500Ω max Voltage: 10,0000Ω minimum Network Communication: BACnet® or Modbus		
OUTPUT PARAMETERS (Field Selectable)	Dewpoint Temperature:Td Range 1: -30 to 50°C (-22 to 122°F) Td Range 2: -20 to 40°C (-4 to 104°F) Td Range 3: 0 to 50°C (32 to 122°F) Dry Bulb Temperature:T Range 1: -30 to 50°C (-22 to 122°F) T Range 2: 0 to 50°C (-22 to 122°F) Wet Bulb Temperature:Tw Range 1: -20 to 50°C (-4 to 122°F) Tw Range 2: 0 to 50°C (32 to 122°F) Wet Bulb Temperature:Tw Range 1: -20 to 50°C (-4 to 122°F) Tw Range 2: 0 to 50°C (32 to 122°F) Relative Humidity:Rh Range: 0 to 100% Enthalpy:		
BACnet® PROTOCOL	MS/TP, 2-wire RS-485 <i>Baud rate</i> - 9600, 19200, 38400, 57600, or 115200 0-127 slave address range		
MODBUS PROTOCOL	RTU, 2-wire RS-485 Baud rate - 300, 600, 1200, 2400, 4800, 9600, 19200, or 38400 1-255 slave address range		
POWER SUPPLY	20 to 27 Vdc, 16 to 27 Vac (non-isolated half-wave rectified)		
CONSUMPTION @ 24 VAC	Current: 50 mA max @ 24 Vdc, 1.5 VA max Voltage: 30 mA max @ 24 Vdc, 1 VA @ 24 Vac		
OPERATING CONDITIONS	-30 to 50°C (-22 to 122°F), 0 to 95 %RH non-condensing		
STORAGE CONDITIONS	-40 to 70°C (-40 to 158°F), 0 to 95 %RH non-condensing		
WIRING CONNECTIONS	Terminal block (14 to 22 AWG)		
ENCLOSURE	Material: B - Grey polycarbonate, UL94-V0, IP65 (NEMA 4X) F - Same as B, includes thread adapter (1/2" NPT to M16) and cable gland fitting Dimensions: 112.5mm W x 116.5mm H x 53.7mm D (4.43" x 4.58" 2.11") Probe: 108mm (4.25") L x 12.7mm (1/2") D, 304 S/S with porous filter Sun/Windshield: White Nylon		
APPROVE	CE		
COUNTRY OF ORIGIN	Canada		





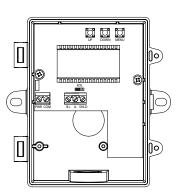


ANALOG WIRING

TERMINAL FUNCTION

PWR 24 Vac/dc of controller or power supply COM To GND or COMMON of controller

OUT2 Analog Output 2
OUT1 Analog Output 1



NETWORK WIRING

TERMINAL FUNCTION

PWR 24 Vac/dc of controller or power supply COM To GND or COMMON of controller

B + Network Output A - Network Output SHLD Network Output

ORDERING		
PRODUCT	DWOB	Outside Dewpoint Transmitter with Sun & Wind Shield
ENCLOSURE	В	Polycarbonate, with hinged and gasketed cover
OUTPUT	A B M	Analog, 4-20 mA,0-5 Vdc or 0-10 Vdc Field Selectable BACnet® communications Modbus communications

PART NUMBER
DWOB

NOTE: Greystone Energy Systems, Inc. reserves the right to make design modifications without prior notice.





